



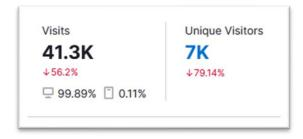
Scorecard released: 22 March 2024

Overview:

Leadership Quadrant

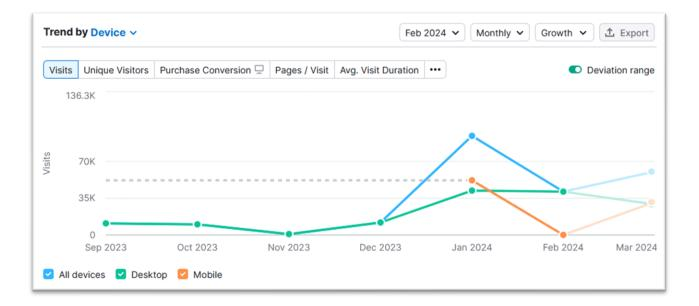


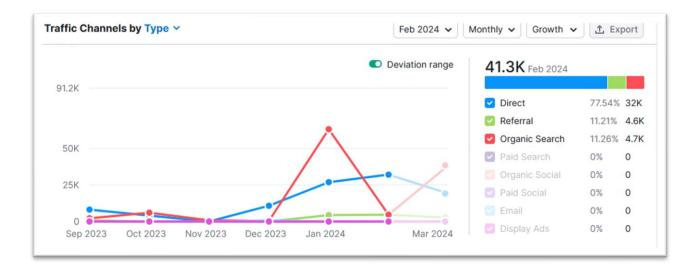
TES' February 2024 Analytics:





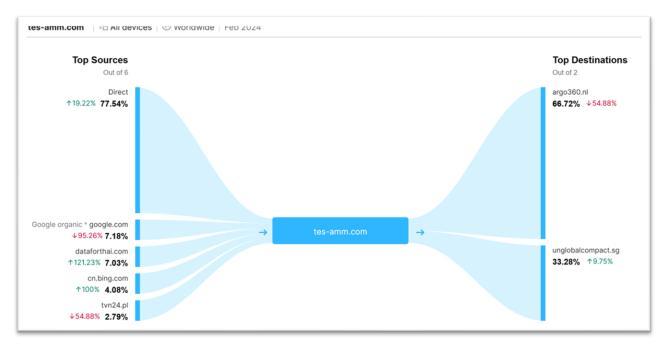
Pages / Visit	Avg. Visit Duration	Bounce Rate
21.66	01:21:49	9.09%
↑139.36%	↓12.35%	↓85.66%







Traffic Journey:



sits Unique	Visitors				1. 7. 5
Country	5	All devices	Desktop	Mobile	
United	75.3%	31.1K	100%	0%	
China	8.15%	3.4K	100%	0%	
Thailand	7.03%	2.9K	100%	0%	
Poland	3%	1.2K	100%	0%	
South	2.22%	919	100%	0%	